DUAL AGM Professional Marine (starting & deep cycle)

SM12-110AGM (110Ah - 1000Amp)





CHARACTERISTICS

Item		Specifications
Nominal Voltage		12V
Nominal Capacity (20HR)		110Ah
Reserve Capacity		200min
Cold Cranking Amps@0°F (-18°C)		1000A
Dimension	Length	330mm (13.0inches)
	Width	173mm (6.81inches)
	Container Height	212mm (8.35inches)
	Total Height (with Terminal)	235.5mm (9.27inches)
Approx Weight		30.6kg (67.5lbs)
Terminal		12
Cell layout		1
Hold-Down		В0
Case		Black-ABS Material
Cover		Black-ABS Material
Handle		TS7

APPLICATIONS

•MARINE and RV

•Start and deep cycle

GENERAL FEATURES

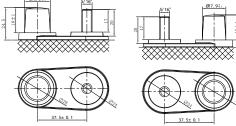
·Superior starting and cycling performance

•High capacity and high CCA

•2x faster charge acceptance than conventional starter batteries

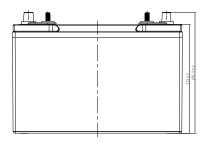
•3x higher cycle life than conventional starter batteries

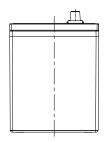
·Advanced Absorbed Glass Mat (AGM) technology

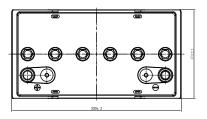


POS









*Values are subject to variation of +/- 5% in normal manufacturing processes.