



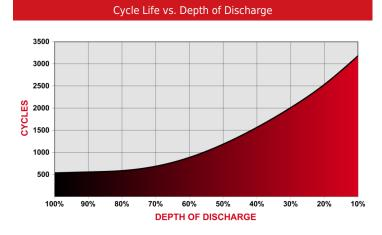


Series	AGM-S	Warranty		See Wa	rranty	Terms	5			
Volts	6	BCI		GC2						
Cells	3									
Terminal Type M8 incl			I. TP08							
Included Hardware M8 stainle			s bolts & washers & TP08 adapter							
Size & Thread M8										
Charge										
Charge Voltage Range			2.45 V/cell @ 25°C (77°F)							
Float Voltage Range			2.3 V/cell @ 25°C (77°F)							
Recommended Charge Current			45 A							
Maximum Charge Current			65 A							
Self-Discharge Rate			Less than 2% per month at 25°C (77°F)							
Internal Resistance			1.3 mΩ							
Capacity										
Cold Crank Amps (CCA) 0°F / -18°C 740										
Reserve Capacity (RC @ 25A)							43	431 Minutes		
Reserve Capacity (RC @ 75A)							11	113 Minutes		
Capacity Affect by Temperature						40°C (104°	25 F) (77	•	0°C (32°F)	-15°C (5°F)
						102%	5 10	0%	85%	65%
	Hour Rate		Сара	city / A	MP H	our	(Curre	ent / Al	۹Ps
@ 3	100 Hour Ra	ate	245 AH				2.45 A			
@	20 Hour Ra	te 220 AH				11.0 A				
@	10 Hour Ra	te	e 205 A			н		20.5 A		
0	5 Hour Rat	e	175 AH				35.0 A			
Cut Off Voltage Constant Current Discharge										
VPC			1 hr	2 hr	3 hr	4 hr	5 hr	· 8 hr	10 hr	
		, C		120.6	72.7	52.2	41.5	34.9	24.8	21.1

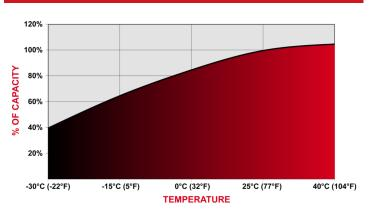
Specifications								
stem	Weight	29 kg	64 lbs					
Certified System	Length	26.0 cm	10.2"					
	Width	18.0 cm	7.09"					
ISO 9001 Quality	Height Inc. Term.	26.4 cm	10.4"					

Product measurements & weights are calculated based on sample data. Individual specifications are subject to vary due to the manufacturing process & battery components.

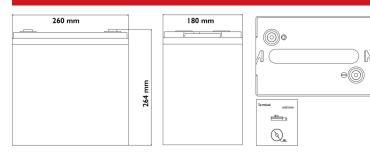
Container	ABS
Cover	ABS
Handles	Nylon Strap



Capacity vs. Temperature



Detailed Illustration



Rev.#2 | August 2022